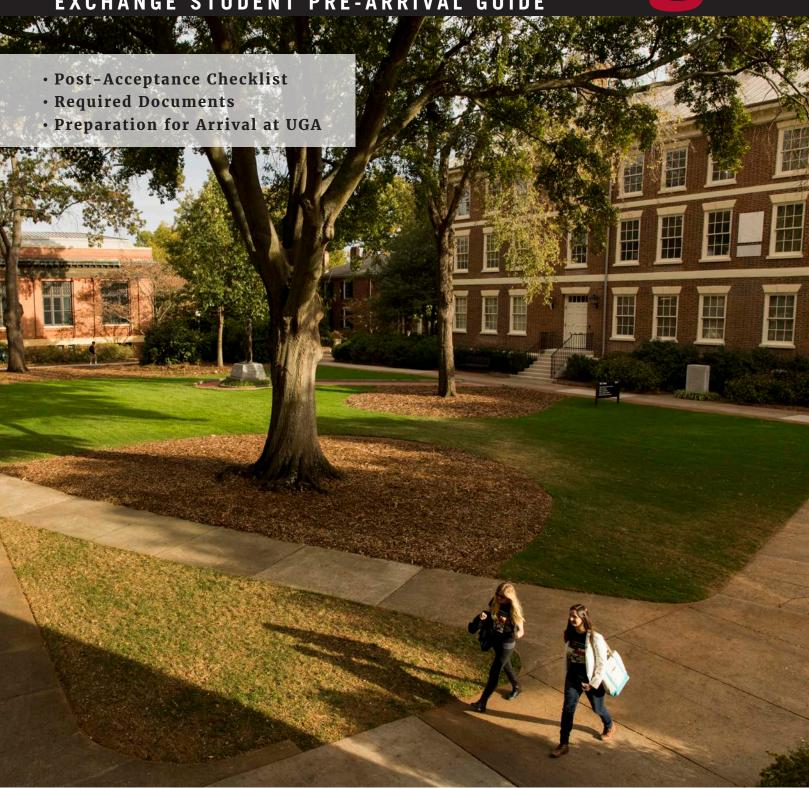


Incoming Exchange Student Handbook

# EXCHANGE STUDENT PRE-ARRIVAL GUIDE





## Incoming Exchange Students Pre-Arrival

A publication of the University of Georgia® Office of Global Engagement

Published in 2019

#### **EDITORS-IN-CHIEF & WRITERS**

Tiffany Brown Sarah Quinn

**PHOTOGRAPHY** 

Paul Efland

Peter Frey

Dorothy Kozlowski

Sue Myers Smith

Andrew Davis Tucker

#### **ADMINISTRATION**

Jere W. Morehead, President

Noel Fallows, Associate Provost for Global
Engagement

**GLOBAL EDUCATION** 

Tiffany Brown, Advisor

Yana Cornish, Director

Amanda El-Kadi, Advisor

Colleen Larson, Advisor

Kaija Lazda, Advisor

Jacob Moore, Liaison

Sarah Quinn, Advisor

John Stocklin, Database Administrator

The University of Georgia
Office of Global Engagement
Global Education
1324 S. Lumpkin St.
Athens, GA 30602
706-542-2900

studyaway@uga.edu http://studyaway.uga.edu

© 2019 The University of Georgia®
No part of this publication may be
reproduced without permission from the
Office of Global Engagement.





## **Course Registration**

<u>Undergraduates</u>

Fall Semester: Late April Spring Semester: Late November

Graduate Students
Upon Arrival

### **Housing Registration Deadline**

Spring Semester: Late November Fall Semester: Late April

# **Additional Application Components**

Once you have been officially accepted as a UGA incoming exchange student, additional required items will appear within your application. It is important to complete them in a timely manner to ensure there is enough time to work on your course registration.

#### Questionnaires

• UGA Incoming Exchange Student Arrival Questionnaire

#### **Materials**

- International Student Orientation
- UGA Health Immunization History & TB Screening Form
- UGA Housing Registration

#### **Signature Documents**

- Additional Course Requests
- Clearing Holds in Athena
- Housing Registration Instructions
- Incoming Exchange Course Registration


Photo: UGA Photographic Services/Peter Frey

# **Summary and Checklist**

## Post-Acceptance / Pre-Arrival

This is the checklist that incoming exchange students accepted for an exchange program at the University of Georgia must complete prior to their arrival on campus.

□ Request DS-2019 in <u>istart.uga.edu</u>
$\square$ Complete health immunization documents
$\square$ Enroll in on-campus housing
□ Clear holds in Athena
$\square$ Register for classes
□ Register for mandatory International Studen Orientation
□ Enroll in meal plan
□ Monitor your UGA email
□ Review student account
□ Finalize arrival plans
□ Learn ahout Athens: the Classic City





Once accepted by Undergraduate Admissions, you will receive an email to your UGA email account inviting you to apply for a DS-2019, which is the certificate of eligibility for Exchange Visitor (J-1) status.

Upon completion of the DS-2019 request, you will be notified via email to upload the following documents to the J-1 Exchange Student Intake Form:

- 1. Copy of valid passport ID page and/or renewal page if applicable.
- 2. Copy of evidence of funding (\$8,800 USD/semester). Evidence of funding can be in the form of a letter, translated to English, from the funding agency verifying the amount and duration of the funding. Another option is to submit a copy of a personal bank statement in your name, translated to English, and no older than two months. If the bank statement is in a parent or guardian's name, you must include a letter from the parent confirming that he or she is giving you the funds to sponsor your exchange program.



For detailed information about the health immunization documents and vaccines, please refer to the <u>How to fill out</u> health forms instructional video or the <u>University Health Center website</u>. You may wish to bring the printed health forms

with you to UGA.



# **Enroll in On-campus Housing**

International exchange students are assigned to one of UGA's newest residence hall communities, the East Campus Village (ECV). Apartments in ECV each have 4 bedrooms and 2 bathrooms, with each student having her/his own bedroom. International students typically share apartments with one other exchange student and two other degree-seeking students.

Each apartment has a common living area and a kitchen with a full-size refrigerator and a microwave. A stove and oven are not available. ECV is a gender-specific facility, with male and female students assigned to different floors. Note: ECV is a non-smoking facility.

ECV is conveniently located near a campus bus stop, the Village Summit Dining Commons, the University Health Center, the Ramsey Student (fitness) Center, the Performing Arts Center, the Georgia Museum of Art, and the intramural fields. The community has plenty of study spaces, several computers, washers/dryers, and common social areas.

# **Housing, continued**

#### **On-campus Housing Application**

Instructions to register for on-campus housing are located in your Incoming Exchange Application in the StudyAway Portal. The following step-by-step contains general guidelines on how to complete the online for on-campus housing:


- 1. Click on this link to start your application.
- 2. Click on "The Dawg House" from the menu on the right.
- 3. Sign in using your UGA MyID and the password (if you have trouble logging in, visit the StudyAway Portal for help).
- 4. Select the term you will attend at UGA.
- 5. Fill out your personal information throughout the application.
- 6. At the payment page, enter your credit card information and agree to pay the \$35 non-refundable registration fee.
- 7. After paying the registration fee, **you should stop the application steps by closing the window**. Your application will be saved. The OGE will assign your specific room in one of the four ECV Buildings (Rooker, Vandiver, Busbee or McWhorter).
- 8. Monitor your UGA email account regularly for updates.

#### **ECV Contract**

- Once housing registration is complete, UGA Housing will notify students to activate the housing contract online.
   Once signed, the housing contract is binding, i.e., there are financial penalties for students who decide to cancel the contract while enrolled at UGA.
- The contract is signed for the full 11.5 months covering Fall, Spring and Summer Terms. However, exchange students are offered a deadline to cancel the contract for term(s) they will not take classes at UGA. The deadline for contract cancellation will be provided during student orientation and via email reminders.







# **Register for International Student Orientation**

This recommended orientation helps students familiarize themselves with the UGA campus as well as university policies and opportunities. It is also a time to meet staff, faculty, and other international students. In general, students who attend the recommended International Student Orientation and the OGE Exchange Orientation feel much more confident about studying at UGA. Incoming graduate-level exchange students also attend the Graduate School Orientation and Information Fair offered by the UGA Graduate School.

#### **International Student Orientation**

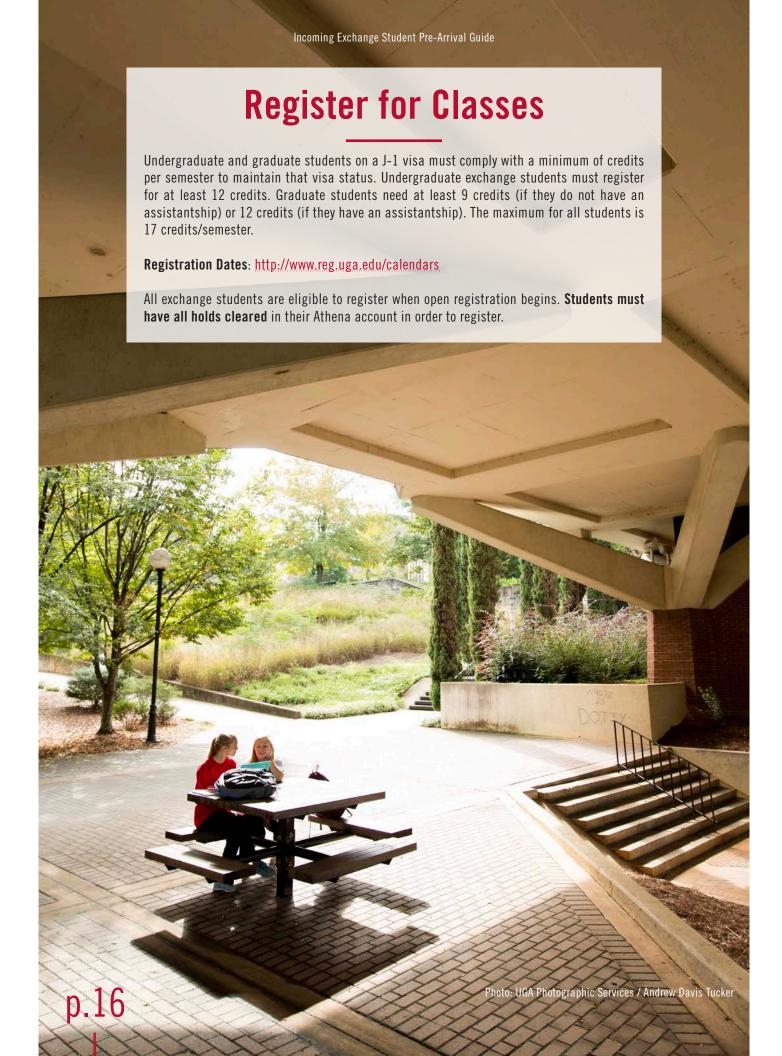
Hosted by International Student Life, this recommended orientation takes place in late July/early August for the Fall Term and in January for Spring Term. Click here to view costs and to register for International Student Orientation.

#### **OGE Exchange Student Orientation**

All incoming exchange students should arrive on campus in time to attend this recommended orientation session. During this meeting, Global Education advisors review important details that apply specifically to exchange students and address questions they may have before classes start.

Highlights from the Exchange Orientation include: class schedule adjustment and enrollment, international student health insurance enrollment and waivers, meal plans, University Health Center, and much more. Registration is not required for this specific orientation.







#### **Registration Tips**

- Exchange students can register for any entry-level subject that does not have restrictions of major, college, department, or pre-requisites.
- Students must provide proof of pre-requisites if they request upper-level subjects or subjects designated only for certain majors.
- Most exchange students will need Permission of Major (POM), Permission of Department (POD), or pre-requisite approvals before registering for upper-level subjects because they do not have prior academic history at UGA.
- Some classes are in high demand. Global Education advisors do their best to grant access to preferred classes. However, students should be flexible about taking alternate subjects recommended by Global Education advisors.
- Graduate students typically register for advanced subjects after meeting/discussing with the host department.
- Exchange students should not contact departments or colleges directly unless otherwise directed by OGE.
   If seeking permission for a course, please complete the Additional Course Request Form.

# Advice For Success: First Day Of Class


- Review the course syllabus immediately to understand courses' objectives, listed readings, assignments, and support system (e.g., eLearning Commons as the learning management system).
- Introduce yourself as a "visiting student" and ask the instructor if there is anything you should learn about course technology or standard classroom practices which may be unfamiliar to you.
- Plan to study at least 2 hours per credit hour outside of the class period (e.g., 3 credit hour class = 6 hours of reading/writing per week).
- Communicate directly with course instructor about any questions or comments that you have regarding course readings, assignments, tests, and grades.
- Notify the instructor immediately when problems arise that may affect your performance in the course.
- Do not hesitate to ask UGA faculty, staff, or student leaders for help when problems arise that may affect the overall success of your visit.

## **Enroll in a Meal Plan**

Students living on- or off-campus may enroll in a UGA meal plan online before or after arrival on campus. Students enrolled in the meal plan have access to all five award-winning dining facilities. Each dining hall has specific menu items and hours. All offer meals to meet various dietary needs, such as vegan, vegetarian, gluten-free, and low-calorie options.

Most exchange students enroll in the 7-day meal plan because of unlimited access to the dining halls and the variety of dishes available. Upon enrollment, meal plan fees are charged to your student account each semester.

Note: students are subject to cancellation fees if they cancel the contract while enrolled at UGA. More information about meal plans is available on the <u>UGA Food Services website</u>.



**UGA MyID and UGA Email** 

After acceptance from Admissions, students will be prompted to create their UGA MyID and password. A UGA MyID is a sign-on name that students, staff, and faculty use to access a wide range of services at UGA, including UGA email, the university registration system (Athena), the health center online appointment system, the university learning management system (eLC), and many other online and technological services that require student identity verification.

Your UGA MyID is the first part of your UGA email address. For example: if your UGA email account is <a href="mailto:exchange@uga.edu">exchange@uga.edu</a>, then your MyID is "exchange." You can use a combination of letters and numbers to create your MyID.

The UGA email account, also known as UGAMail, is the official University of Georgia email account for students, faculty, and staff. All communication with UGA staff or faculty should occur through the UGA email account. We strongly recommend that you monitor your UGA email account on a regular basis (daily if possible), so you don't miss important updates such as reminders to enroll in housing, instructions for how to clear holds, feedback on course requests, and more.

You can access your UGAMail account using either <a href="http://my.uga.edu">http://my.uga.edu</a> or <a href="http://my.uga.edu">http://m

Photo: UGA Photographic Services / Paul Efland

p.19

## **Review Your Student Account**

UGA uses a "Student Account" system to track charges and payments for most UGA services. The system is accessible through Athena.

Charges added to your student account include housing, meal plan, insurance, international student compliance fee, additional lab fees, and any other charges.

Payments methods options include:

- Check from a U.S. bank account
- Credit card (you pay an extra 2.75% service fee)
- Traveler's check
- Money order
- Flywire

Soon after enrolling in UGA classes, your Student Account will show charges for the UGA tuition and fees. OGE works with the Student Accounts Office to update each student's account by waiving tuition/fees covered by your exchange program.

Students and parents should not be alarmed at these initial tuition bills or the payment notices sent via email prior to arrival on campus. Please **do not pay your student account** before attending the UGA orientation sessions.

Information about payment deadlines can be found on the <u>Bursar's Office website</u> under "information for students." Payments made past the deadline will include late fees. An extended delay in payment may cause cancellation of your class schedule.



Photo: UGA Photographic Services / Dorothy Kozlowski



## **Finalize Your Arrival Plans**

Transportation to the University of Georgia campus in Athens is conveniently provided by the <u>Groome Transportation Shuttle Service</u>. Shuttles depart from Atlanta's Hartsfield-Jackson Airport on an hourly basis and arrive at the UGA campus within 1.5-2 hours. The shuttle stops at various hotels in Athens prior to the Georgia Center (conference center and hotel on UGA's campus), which is the primary shuttle stop on campus. Students planning on arriving in Athens before UGA housing is available can either stay at a local hotel off-campus or at the Georgia Center on campus.

Directions for Groome Shuttle stop: Exchange students whose international flights arrive at the Atlanta airport will land at the international terminal of the airport. After going through immigration and baggage claim, students can ride the airport shuttle (free of cost) to the domestic terminal, where the Groome Shuttle stop is located. Look for the airport sign indicating the "Non-Metro/Regional Shared Ride Shuttle" area (green bus aisle) outside the terminal (spots #11-15). Once students locate the shuttle area, they should talk to the driver to confirm their reservation on the shuttle that departs to Athens.

Advance reservations are highly recommended due to the high number of students using the shuttle to come to the UGA campus. Having a reservation will avoid students having to wait for an available seat. Payment can be processed by credit card (online) or cash (before boarding the shuttle). Check the Groome Transportation website for current fares.

Once you finalize your arrival plans, make sure you respond (to the best of your knowledge) to the UGA Exchange Student Arrival Questionnaire in the StudyAway Portal. OGE staff will use your answers to assist you upon arrival.





# **Useful Links**

#### Office of Global Engagement — oie.uga.edu

StudyAway Portal studyaway.uga.edu iStart portal istart.uga.edu

Athena — athena.uga.edu UGA Bulletin — bulletin.uga.edu UGA Academic Calendar — www.reg.uga.edu/calendars

#### UGA Health Center — uhs.uga.edu

Certificate of Immunization <a href="https://www.uhs.uga.edu/documents/immunizations-form.pdf">https://www.uhs.uga.edu/documents/immunizations-form.pdf</a>
Tuberculosis (TB) Screening Form <a href="https://www.uhs.uga.edu/documents/TB-screening-form.pdf">https://www.uhs.uga.edu/documents/TB-screening-form.pdf</a>

#### EITS (Technology Services) — eits.uga.edu

EITS live chat <a href="https://hd.support.uga.edu/">https://hd.support.uga.edu/</a>

#### International Student Life (ISL) — isl.uga.edu

Orientation Handbook <a href="https://isl.uga.edu/uploads/docs/Spring\_2019\_Handbook\_11\_16\_18.pdf">https://isl.uga.edu/uploads/docs/Spring\_2019\_Handbook\_11\_16\_18.pdf</a>
Orientation registration <a href="https://isl.uga.edu/content\_page/international-student-orientation-content-page">https://isl.uga.edu/content\_page/international-student-orientation-content-page</a>

#### **UGA Housing** — housing.uga.edu

UGA Housing Rules and Policies <a href="https://housing.uga.edu/site/resources\_key\_rules\_policies">https://housing.uga.edu/site/resources\_key\_rules\_policies</a>

East Campus Village Resident Guide <a href="https://housing.uga.edu/uploads/documents/community\_guide\_ecv.pdf">https://housing.uga.edu/uploads/documents/community\_guide\_ecv.pdf</a>

2018-19 University of Georgia housing contract <a href="https://housing.uga.edu/uploads/documents/housing">https://housing.uga.edu/uploads/documents/housing</a> contract2018-2019.pdf

#### **Other Resources**

Meal Plans foodservice.uga.edu/meal-plans

Bursar's Office www.bursar.uga.edu

Groome Transportation athens.groometransportation.com

Photo: Office of Global Engagem

The Office of Global Engagement 1324 South Lumpkin Street, Athens, Georgia 30602 +1-706-542-2900 (U.S. Eastern Time)